



#### Climate Change Agreement for techUK

# Note 04: Completing HMRC PP10 and PP11 Forms

Revised April 2022

#### Introduction

Climate Change Levy (CCL) is charged on electricity, gas, coal and LPG.

If a site is covered by a Climate Change Agreement then it is entitled to claim up to 92% relief from the CCL on Electricity, and up to 86% on the other fuels\* (Natural Gas 86%, LPG 77%, Coal 86%). Relief prior to 1st April 2022 was 92% on Electricity and 83% on Natural Gas and Coal, 77% on LPG.

Once your Underlying Agreement has been activated, in order to claim the discount on the CCL you need to complete HM Revenue & Customs forms PP10 and PP11.

PP10 and PP11 forms are valid for five years from the date that they are submitted. They must be resubmitted if you change energy supplier, change the percentage CCL relief being claimed or if five years have lapsed and they have become invalid.

This techUK CCA note includes:

- Links to the PP10 and PP11 forms.
- Guidance on how to complete the PP10 and PP11 forms.

Please contact the techUK CCA Helpdesk if you require further information (0844 800 1880 or techUK@slrconsulting.com).

\* If a CHP on site has been deemed to be a 'good quality' CHP then it can claim more than 86%.





#### PP10 Form:

- Gives HMRC details to support your certificate of entitlement to relief from the main rates of Climate Change Levy (CCL).
- Works out the percentage relief to use on the supplier PP11 Forms.
- PP10 is sent to HMRC only.

#### PP11 Form:

- Claims relief against the main rates of CCL from the supplier.
- Supplier is legally obliged to receive PP11 certificate before providing CCL relief.
- PP11 is sent to Supplier only.

You will need to fill in separate PP10 and PP11 forms for each commodity and supplier against which you wish to claim relief.

Complete and preview forms online - then print off, sign & date and post.

Keep a copy of all completed forms for your records.

### Links for online forms:

PP10

https://www.gov.uk/government/publications/climate-change-levy-relief-supporting-analysis-pp10

PP11

https://www.gov.uk/government/publications/climate-change-levy-supplier-certificate-pp11



## **PP10 Form**



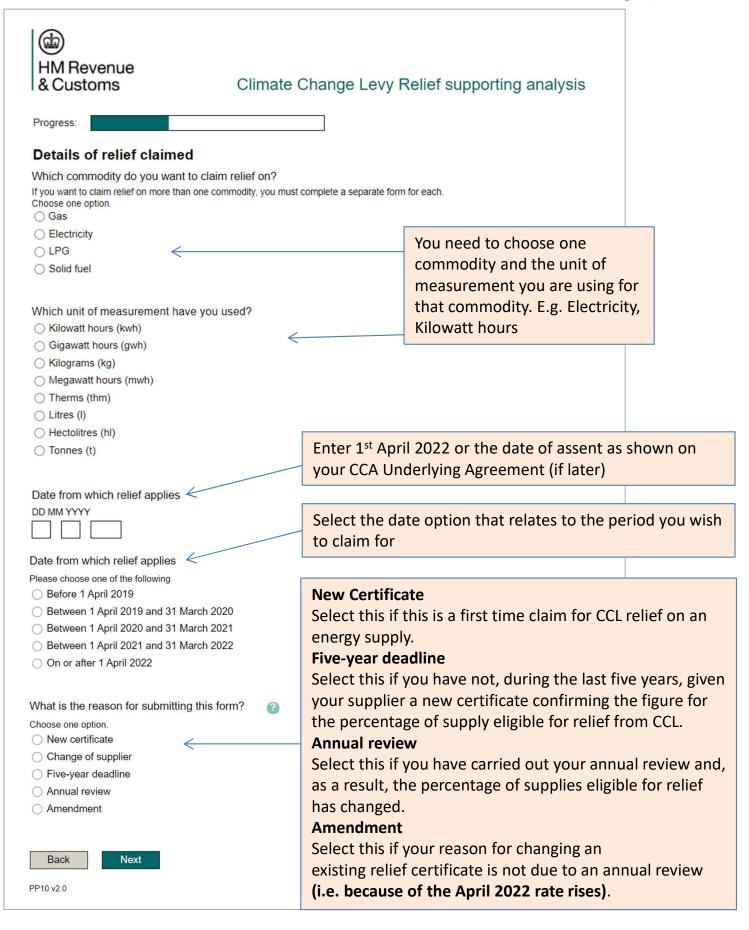
Pages 1 & 2 of the PP10 form are self-explanatory. You need to provide details for the business and individual within the company claiming the relief.

	Levy Relief supporting analysis	
About you Full name		< Page 1 – Name, Position, and contact details of the person responsible for claiming the relief
Position within the business  Telephone number  I  Do you have an email address?  Yes		
No Email address  Back Next	HM Revenue & Customs C	limate Change Levy Relief supporting analysis
	About your qualifying business  Name of your qualifying business  A qualifying business is one which uses energy for a real poor you have a VAT Registration Number?  Yes  No  VAT Registration Number	relieved purpose under the Climate Change Levy
Page 2 - Details of the business > When you click 'Yes' to VAT number and UK address, additional fields will appear to populate with these details.	Site address Is this address in the UK?  • Yes  • No Line 1	
	Line 2 Line 3 (optional) Postcode Back Next	



### **PP10 Form (2)**







# **PP10 Form (3)**





### Climate Chan

Box a). Provide figure here for total energy supplied to the site during a recent 12 month period, for the units chosen on Page 3. e.g. If natural gas in kWh was chosen, 1,000,000 kWh was used in recent 12 month period

Progress:	
-----------	--

### Taxable commodities on which relief is claimed (on or after 1 April 2022)

Enter the total quantity of the commodity supplied to the site and the quantities used for the relieved or exempt purposes

			Quantity	
Total quantity of taxable commodity supplied to the site		a	1,000,000	2
Community heating scheme		b		2
Transport		С		?
Commodity producer		d		2
Not used for fuel		е		8
Export or onward supply		f		2
Electricity producers for generating stations with a capacity greater than 2MW		g		2
Supply for CHPs please remember to give your CHPQA scheme reference number below this table		h		?
Mineralogical and/or metallurgial processes		i		3
Reduced rate please remember to give your CCA unique facility number below this table		j	1,000,000	2
Total claimable for reduced rate		860,000		2
Total quantity of relief claimable		ı	860,000	?
			^	
	automatica he quantity	ılly v cla	) will then populate with aimable for the cy chosen.	

a).

If your site fails the 70/30 rule then this will be the value of the fuel shown in box a) that is included in your CCA.



# **PP10 Form (4)**



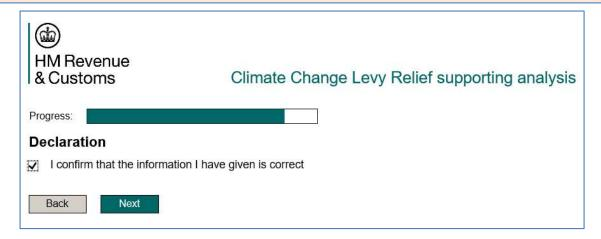
		Quantity		
Total quantity of taxable commodity supplied to the site	а		8	
Community heating scheme	b		8	
Transport			8	
Commodity producer	d		8	
Not used for fuel	e	<del></del>	8	
Export or onward supply	f		0	
Electricity producers for generating stations with a capacity greater than 2M	IW g		8	
Supply for CHPs please remember to give your CHPQA scheme reference number below thi	s table h		8	
Mineralogical and/or metallurgial processes	The section below	will reveal		
Reduced rate please remember to give your CCA unique facility number below this table	appropriate fields to complete			
al claimable for reduced rate section has		s been completed. If it		
Total quantity of relief claimable	still does not appea			
Total quantity of relief claimable		ear on the fo		
Combined heat and power quality assurance (CHPQA) scheme refe	still does not apper form, it should app you print (to paper	ear on the fo		
Combined heat and power quality assurance (CHPQA) scheme reference the Not the Secretary of State's certificate number	still does not apper form, it should app you print (to paper	ear on the fo		
Combined heat and power quality assurance (CHPQA) scheme reference the Not the Secretary of State's certificate number  s your CHP generating capacity over 2MW?  Yes	still does not apper form, it should app you print (to paper	ear on the fo		
Combined heat and power quality assurance (CHPQA) scheme reference the Not the Secretary of State's certificate number  Is your CHP generating capacity over 2MW?	still does not apper form, it should app you print (to paper	ear on the fo		
Combined heat and power quality assurance (CHPQA) scheme reference the Not the Secretary of State's certificate number  Is your CHP generating capacity over 2MW?  Yes  No	still does not apper form, it should app you print (to paper	ear on the fo		
Combined heat and power quality assurance (CHPQA) scheme reference Not the Secretary of State's certificate number  Is your CHP generating capacity over 2MW?  Yes  No  Climate change agreement unique facility number	still does not apper form, it should app you print (to paper	pear on the fo		



### **PP10 Form (5)**



Pages 5 & 6 are self-explanatory. However, you will notice some changes to the finalised form when you click on 'Preview', as shown in the following slides.





#### Climate Change Levy Relief supporting analysis

Progress:

#### What to do now

Fill in form PP11 'Climate change Levy supplier certificate' and send it to your energy supplier (do not send a copy of the PP11 'Climate Change Levy supplier certificate' to us but keep a copy for your records).

You must review the correctness of PP11 supplier certificates no later than the earlier of:

- the 60th day following the anniversary of the date on which the PP11 supplier certificate was delivered to the supplier
- the 60th day after the customer has burned (or in the case of electricity consumed) the last of the taxable commodity supplied to which the PP11 supplier certificate relates

More information on the review of relief entitlement is within Excise Notice CCL1/3 'reliefs and special treatments for taxable commodities'.

Please sign and date the form in the fields provided on the printed output and send the completed form to us but keep a copy for your records.

HM Revenue and Customs Excise Processing Teams BX9 1GL United Kingdom

#### Print this form

Click the 'Preview' button to create a copy for you to print and post. Please ensure that you check your form carefully before you click 'Preview'. If you make any changes afterwards, you must click 'Preview' again to create a new copy with the changes included.





# **PP10 Form (6)**



### Preview of finalised form

#### Details of relief claimed Which commodity do you want to claim relief on? Gas **Electricity OLPG** OSolid fuel Page 3 of form: Two new boxes have Which unit of measurement have you used? appeared. These contain the % relief Kilowatt hours (kwh) claimed as calculated on page 4 of the Gigawatt hours (gwh) online form. I.e., in the previous slides, (Kilograms (kg) natural gas for a site that passed the Megawatt hours (mwh) 70/30 rule was entered. This is claimable (thm) at 86% relief. ()Litres (I) OHectolitres (hl) OTonnes (t) Total percentage relief from CCL applicable to taxable commodity 86 The figure in the lower box that has been generated is simply the figure in the upper box 86 rounded to a whole number .Sites that have not passed the 70/30 rule may not present as whole Date from which relief applies numbers and will be rounded up or down 04 2022 accordingly. An example of this is shown below Date from which relief applies OBefore 1 April 2019 OBetween 1 April 2019 and 31 March 2020 OBetween 1 April 2020 and 31 March 2021 OBetween 1 April 2021 and 31 March 2022 On or after 1 April 2022 What is the reason for submitting this form? Total percentage relief from CCL applicable to taxable commodity New certificate 76.79 OChange of supplier OFive-year deadline Annual review 77 Amendment



Climate change agreement unique facility number

## **PP10 Form (7)**



### Preview of finalised form

Declaration	This is the site facility number . e.g.  DATC/F00 Complete if blank
✓ I confirm that the information I have given is correct	At the end of the finalised form, fields have been generated for the printed copy to be signed
Signature	and dated by the person responsible for claiming the relief.
Date DD MM YYYY	Send the signed and dated form to HMRC as below but remember to keep a copy for your records
HMRC Use Only  Date of receipt DD MM YYYY  Unit	que reference number

#### What to do now

Fill in form PP11 'Climate change Levy supplier certificate' and send it to your energy supplier (do not send a copy of the PP11 'Climate Change Levy supplier certificate' to us but keep a copy for your records).

You must review the correctness of PP11 supplier certificates no later than the earlier of:

- the 60th day following the anniversary of the date on which the PP11 supplier certificate was delivered to the supplier
- the 60th day after the customer has burned (or in the case of electricity consumed) the last of the taxable commodity supplied to which the PP11 supplier certificate relates

More information on the review of relief entitlement is within Excise Notice CCL1/3 'reliefs and special treatments for taxable commodities'.

Please sign and date the form in the fields provided on the printed output and send the completed form to us but keep a copy for your records.

HM Revenue and Customs Excise Processing Teams BX9 1GL United Kingdom



# **PP11 Form**

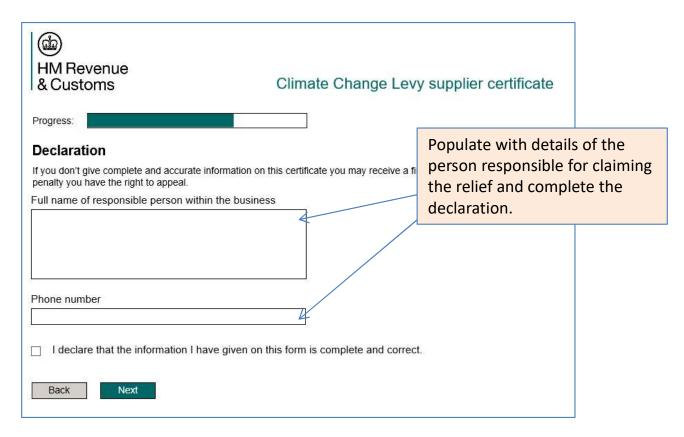


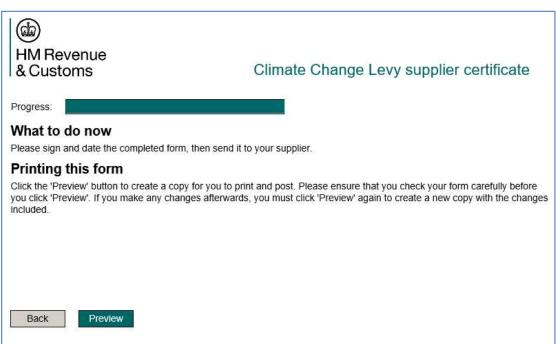
		1
		The PP11 form is fairly self-
HM Revenue		•
& Customs Climate Change Levy suppl	ier certificate	explanatory however we
		have included some
Progress:		additional notes below.
Progress.		additional notes below.
Qualifying business and relief claimed		
30 May 1 May 1	C.a.k.a.u.kla.a.l.	
Name of qualifying business	Enter the t	ousiness details as you did
	for the PP:	10 form
Address of qualifying business		
Address of qualifying business		
Is this address in the UK?		
Yes		
○ No		
Line 1		
Line 2		
Line 3 (optional)		
Line o (optional)		
Postcode		
You must complete a separate certificate for each supplier and commodity on which you wish to clain	Enter your	account number as shown
	on your ut	
Account reference number	on your at	ility bili
This is the number shown on your energy bill or invoice		
	F	
	Enter the f	uel for which you are
	l claiming re	lief
	claiming re	
	_	elief. Gas will generate a box to
Identify one commodity on which relief is claimed	Selecting (	Gas will generate a box to
Identify one commodity on which relief is claimed Select one option only	Selecting C enter deta	Gas will generate a box to ils of your gas meter point
	Selecting (	Gas will generate a box to ils of your gas meter point
Select one option only	Selecting C enter deta reference	Gas will generate a box to ils of your gas meter point number.
Select one option only  Gas	Selecting C enter deta reference Selecting E	Gas will generate a box to ils of your gas meter point number. Electricity will generate a box
Select one option only  Gas  Electricity	Selecting C enter deta reference Selecting E	Gas will generate a box to ils of your gas meter point number.
Select one option only  Gas  Electricity  LPG	Selecting C enter deta reference Selecting E to enter de	Gas will generate a box to ils of your gas meter point number. Electricity will generate a box etails of your electricity
Select one option only  Gas  Electricity  LPG	Selecting C enter deta reference Selecting E to enter de	Gas will generate a box to ils of your gas meter point number. Electricity will generate a box
Select one option only Gas Electricity LPG Solid fuel	Selecting C enter deta reference Selecting E to enter de	Gas will generate a box to ils of your gas meter point number. Electricity will generate a box etails of your electricity
Select one option only  Gas  Electricity  LPG  Solid fuel  Electricity meter supply number	Selecting C enter deta reference Selecting E to enter de meter sup	Gas will generate a box to ils of your gas meter point number. Electricity will generate a box etails of your electricity ply number.
Select one option only  Gas  Electricity  LPG  Solid fuel  Electricity meter supply number	Selecting C enter deta reference Selecting E to enter de meter sup	Gas will generate a box to ils of your gas meter point number. Electricity will generate a box etails of your electricity ply number.  pril 2022
Select one option only  Gas  Electricity  LPG  Solid fuel  Electricity meter supply number	Selecting C enter deta reference Selecting E to enter de meter sup	Gas will generate a box to ils of your gas meter point number. Electricity will generate a box etails of your electricity ply number.
Select one option only  Gas  Electricity  LPG  Solid fuel  Electricity meter supply number	Selecting C enter deta reference Selecting E to enter de meter sup Enter 1st A or the dat	Gas will generate a box to ils of your gas meter point number. Electricity will generate a box etails of your electricity ply number.  pril 2022 e of assent as shown on
Select one option only  Gas  Electricity  LPG  Solid fuel  Electricity meter supply number	Selecting C enter deta reference Selecting E to enter de meter sup Enter 1st A or the dat your CCA L	Gas will generate a box to ils of your gas meter point number. Electricity will generate a box etails of your electricity ply number.  pril 2022 e of assent as shown on Underlying Agreement
Select one option only  Gas  Electricity  LPG  Solid fuel  Electricity meter supply number	Selecting C enter deta reference Selecting E to enter de meter sup Enter 1st A or the dat	Gas will generate a box to ils of your gas meter point number. Electricity will generate a box etails of your electricity ply number.  pril 2022 e of assent as shown on Underlying Agreement
Select one option only  Gas  Electricity  LPG  Solid fuel  Electricity meter supply number	Selecting C enter deta reference Selecting E to enter de meter sup Enter 1st A or the dat your CCA L	Gas will generate a box to ils of your gas meter point number. Electricity will generate a box etails of your electricity ply number.  pril 2022 e of assent as shown on Underlying Agreement
Select one option only  Gas  Electricity  LPG  Solid fuel  Electricity meter supply number  This is the number shown on your energy bill or invoice	Selecting C enter deta reference Selecting E to enter de meter sup Enter 1st A or the dat your CCA L whichever	Gas will generate a box to ils of your gas meter point number. Electricity will generate a box etails of your electricity ply number.  pril 2022 e of assent as shown on Underlying Agreement is later
Select one option only Gas Electricity LPG Solid fuel  Electricity meter supply number This is the number shown on your energy bill or invoice  Date from which relief is to be applied	Selecting C enter deta reference Selecting E to enter de meter sup Enter 1st A or the dat your CCA L whichever	Gas will generate a box to ils of your gas meter point number. Electricity will generate a box etails of your electricity ply number.  pril 2022 e of assent as shown on Underlying Agreement
Select one option only Gas Electricity LPG Solid fuel  Electricity meter supply number This is the number shown on your energy bill or invoice  Date from which relief is to be applied	Selecting C enter deta reference Selecting E to enter de meter sup Enter 1st A or the dat your CCA L whichever	Gas will generate a box to ils of your gas meter point number. Electricity will generate a box etails of your electricity ply number.  pril 2022 e of assent as shown on Underlying Agreement is later  % claimable as calculated on
Select one option only Gas Electricity LPG Solid fuel  Electricity meter supply number This is the number shown on your energy bill or invoice  Date from which relief is to be applied	Selecting C enter deta reference Selecting E to enter de meter sup Enter 1st A or the dat your CCA L whichever	Gas will generate a box to ils of your gas meter point number. Electricity will generate a box etails of your electricity ply number.  pril 2022 e of assent as shown on Underlying Agreement is later  % claimable as calculated on
Select one option only  Gas  Electricity  LPG  Solid fuel  Electricity meter supply number  This is the number shown on your energy bill or invoice  Date from which relief is to be applied  DD MM YYYY	Selecting Center detareference Selecting Eto enter detared meter support of the data selection of the selection of th	Gas will generate a box to ils of your gas meter point number. Electricity will generate a box etails of your electricity ply number.  pril 2022 e of assent as shown on Underlying Agreement is later  6 claimable as calculated on orm
Select one option only Gas Electricity LPG Solid fuel  Electricity meter supply number This is the number shown on your energy bill or invoice  Date from which relief is to be applied DD MM YYYY Percentage of supplies eligible for relief from CCL	Selecting Content of the PP10 funded to a whole number	Gas will generate a box to ils of your gas meter point number. Electricity will generate a box etails of your electricity ply number.  pril 2022 e of assent as shown on Underlying Agreement is later  % claimable as calculated on orm
Select one option only Gas Electricity LPG Solid fuel  Electricity meter supply number This is the number shown on your energy bill or invoice  Date from which relief is to be applied DD MM YYYY Percentage of supplies eligible for relief from CCL Take this from your completed PP10 Climate Change Levy Relief supporting analysis. Use the percentage figure ro	Selecting Content of the PP10 funded to a whole number	Gas will generate a box to ils of your gas meter point number. Electricity will generate a box etails of your electricity ply number.  pril 2022 e of assent as shown on Underlying Agreement is later  6 claimable as calculated on orm
Select one option only  Gas  Electricity  LPG  Solid fuel  Electricity meter supply number  This is the number shown on your energy bill or invoice  Date from which relief is to be applied  DD MM YYYY  Percentage of supplies eligible for relief from CCL  Take this from your completed PP10 Climate Change Levy Relief supporting analysis. Use the percentage figure ro	Selecting Center detareference Selecting Esto enter design meter support of the data your CCA Counter the PP10 funded to a whole number Don't forget	Gas will generate a box to ils of your gas meter point number. Electricity will generate a box etails of your electricity ply number.  pril 2022 e of assent as shown on Underlying Agreement is later  % claimable as calculated on orm
Select one option only Gas Electricity LPG Solid fuel  Electricity meter supply number This is the number shown on your energy bill or invoice  Date from which relief is to be applied DD MM YYYY Percentage of supplies eligible for relief from CCL Take this from your completed PP10 Climate Change Levy Relief supporting analysis. Use the percentage figure ro	Selecting Content of the PP10 funded to a whole number	Gas will generate a box to ils of your gas meter point number. Electricity will generate a box etails of your electricity ply number.  pril 2022 e of assent as shown on Underlying Agreement is later  % claimable as calculated on orm
Select one option only Gas Electricity LPG Solid fuel  Electricity meter supply number This is the number shown on your energy bill or invoice  Date from which relief is to be applied DD MM YYYY Percentage of supplies eligible for relief from CCL Take this from your completed PP10 Climate Change Levy Relief supporting analysis. Use the percentage figure ro	Selecting Center detareference Selecting Esto enter design meter support of the data your CCA Counter the PP10 funded to a whole number Don't forget	Gas will generate a box to ils of your gas meter point number. Electricity will generate a box etails of your electricity ply number.  pril 2022 e of assent as shown on Underlying Agreement is later  % claimable as calculated on orm
Select one option only Gas Electricity LPG Solid fuel  Electricity meter supply number This is the number shown on your energy bill or invoice  Date from which relief is to be applied DD MM YYYY Percentage of supplies eligible for relief from CCL Take this from your completed PP10 Climate Change Levy Relief supporting analysis. Use the percentage figure ro	Selecting Center detareference Selecting Esto enter design meter support of the data your CCA Counter the PP10 funded to a whole number Don't forget	Gas will generate a box to ils of your gas meter point number. Electricity will generate a box etails of your electricity ply number.  pril 2022 e of assent as shown on Underlying Agreement is later  % claimable as calculated on orm
Select one option only  Gas  Electricity  LPG  Solid fuel  Electricity meter supply number  This is the number shown on your energy bill or invoice  Date from which relief is to be applied  DD MM YYYYY  Percentage of supplies eligible for relief from CCL  Take this from your completed PP10 Climate Change Levy Relief supporting analysis. Use the percentage figure ro  Renergy supplier's name	Selecting Center detareference Selecting Esto enter design meter support of the data your CCA Counter the PP10 funded to a whole number Don't forget	Gas will generate a box to ils of your gas meter point number. Electricity will generate a box etails of your electricity ply number.  pril 2022 e of assent as shown on Underlying Agreement is later  % claimable as calculated on orm



# **PP11 Form (2)**









# PP11 Form



As before, clicking on 'Preview' will generate a printable form with fields for signature and date to be completed by the person responsible for claiming the relief.

Signature
Date DD MM YYYY  III IIII
What to do now Please send the completed form to: Your supplier
Printing this form  Click the 'Preview' button to create a copy for you to print and post. Please ensure that you check your form carefully before you click 'Preview'. If you make any changes afterwards, you must click 'Preview' again to create a new copy with the changes included.

Send one copy of the form to the energy supplier and keep one copy for your records.





### For further information please contact SLR's techUK CCA helpdesk:

+44 (0)844 800 1880

### techUK@slrconsulting.com

or visit www.techuk.org/developing-markets/data-centres.html

The full suite of techUK CCA Guidance Notes are listed below and can be accessed via contacting the helpdesk or visiting the website.

Guidance Note	Title
1	What is a CCA
2	Transferring Ownership of a CCA
3	techUK CCA Administration Charges
4	Completing HMRC PP10 and PP11 Forms
5	Timetable of techUK CCA Activities
6	Obligations under your CCA including audits
7	Reporting data at each Target Period
8	How CCAs interact with other schemes
9	Glossary and Abbreviations
10	What happens if
11	Submetering and base year
12	Measuring Generator Fuel
13	State Aid Transparency reporting
14	Penalties for non compliance
15	Application Documentation
16	Datacentre CCA eligibility