5G mmWave - Reshaping the mobile experience

Creating value for the citizens and businesses

Vikas Dhingra

Senior Director, Qualcomm





5G mmWave commercialization and spectrum

Commercialization - 28 operators* Spectrum available - 31 countries* Expanding breadth, availability of 5G mmWave devices

150+

5G mmWave devices launched or announced by 50+ vendors

Expanding availability of 5G mmWave devices with n258 band

35

Devices w/ n258 band

Healthy mixture of smartphones, CPEs and industrial modules

5G mmWave growth scales with availability in lower tiers





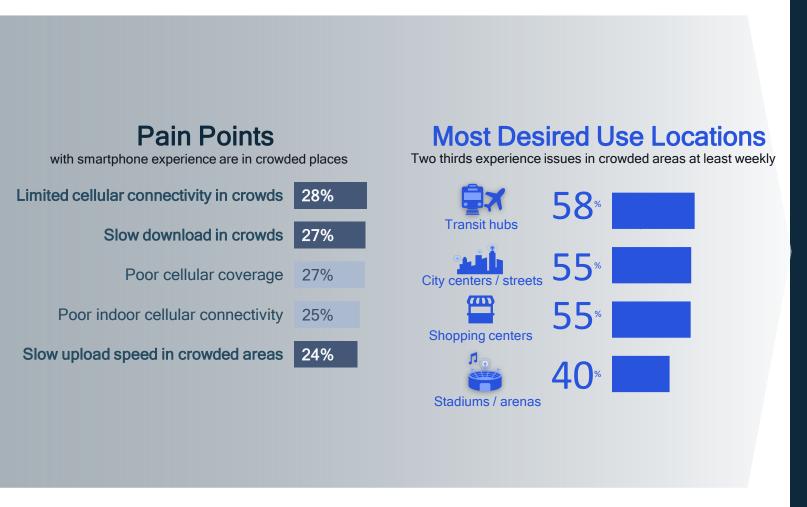
\$400-800 11 17 sub-\$400 5

Source: GSA, July. 2022

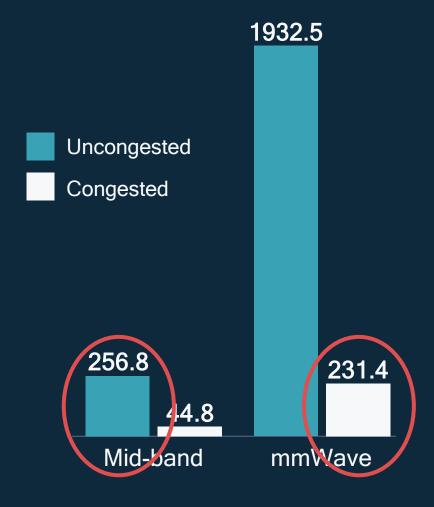
Source: GSA, July. 2022

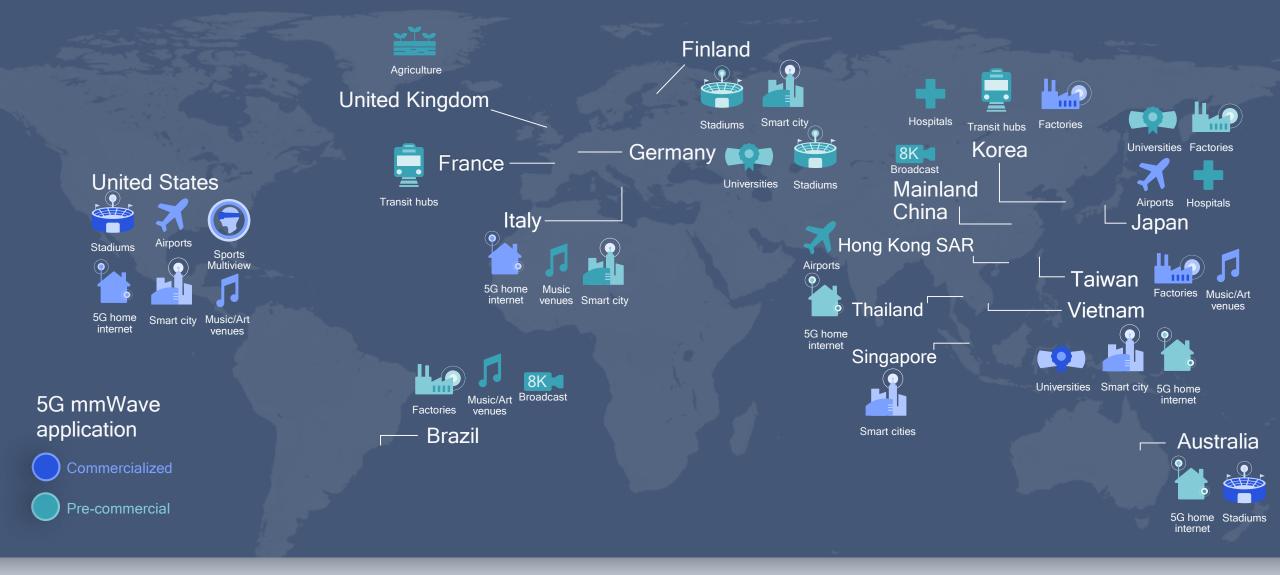
Source: IDC Mobile phone tracker, Q1, 22

5G mmWave value proposition - best consumer experience wherever customers are, including at congested locations



Median download throughput (Mbps)

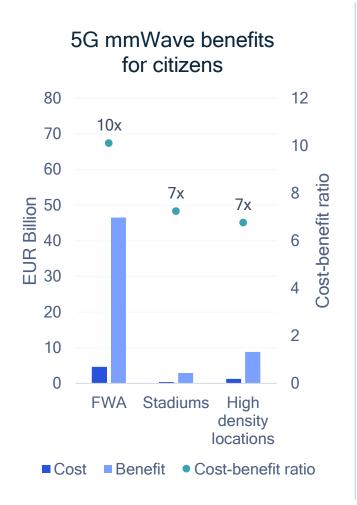


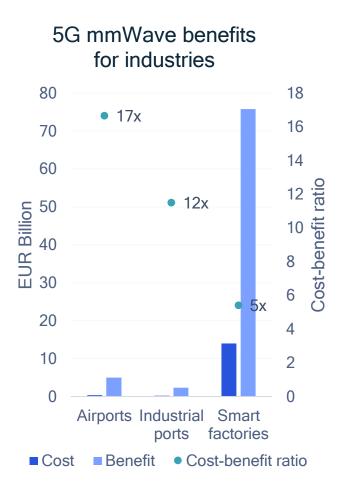


5G mmWave applications

Countries and regions with mmWave use cases across mobile, fixedwireless access, enterprise and private networks

5G mmWave has significant economic benefit for the citizens and industries across several use cases.





Source: "Status, costs and benefits of 5G 26GHz deployments in Europe," Analysys Mason, May '21

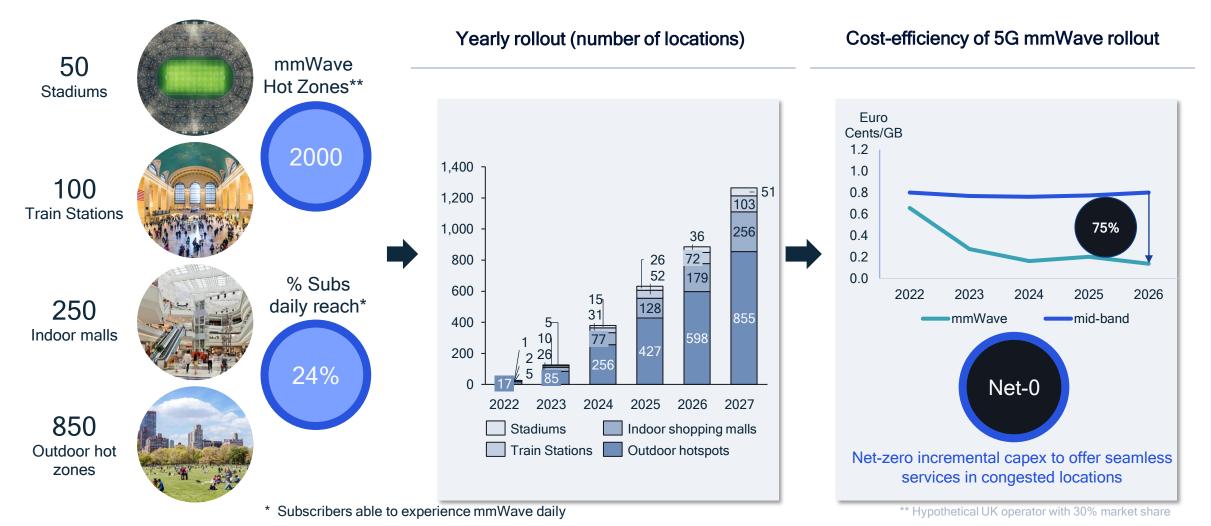
5G mmWave benefits for citizens

- Better access to information and media in crowded places
- Improved city living experience

5G mmWave benefits for industries

- Increased safety, productivity and efficiency
- Real-time access to multifaceted information
- Highly reliable wireless remote control

5G mmWave realization - cost-efficient strategic deployments at key locations; scale to support customer adoption





5G www.ave

Time to allocate the spectrum and realize deployments is now

- Abundant spectrum available
- 2 Adoption in all key markets
- 3 Proven technology
- 4 A mature device ecosystem
- 5 Use cases for today and the future
- 6 Substantive growth and returns

mmWave ROI

for mobile use



With 2000 mmWave hot zones*



24% Subscribers daily reach*

^{*} Hypothetical UK operator with 30% market share Source: Qualcomm and Bell Labs Consulting study, April 2022

Qualcomm

Thank you

Follow us on: **f y** in **o**

For more information, visit us at:

www.qualcomm.com & www.qualcomm.com/blog

Nothing in these materials is an offer to sell any of the components or devices referenced herein.

©2018-2022 Qualcomm Technologies, Inc. and/or its affiliated companies. All Rights Reserved.

Qualcomm and Snapdragon are trademarks or registered trademarks of Qualcomm Incorporated. Other products and brand names may be trademarks or registered trademarks of their respective owners.

References in this presentation to "Qualcomm" may mean Qualcomm Incorporated, Qualcomm Technologies, Inc., and/or other subsidiaries or business units within the Qualcomm corporate structure, as applicable. Qualcomm Incorporated includes our licensing business, QTL, and the vast majority of our patent portfolio. Qualcomm Technologies, Inc., a subsidiary of Qualcomm Incorporated, operates, along with its subsidiaries, substantially all of our engineering, research and development functions, and substantially all of our products and services businesses, including our QCT semiconductor business.